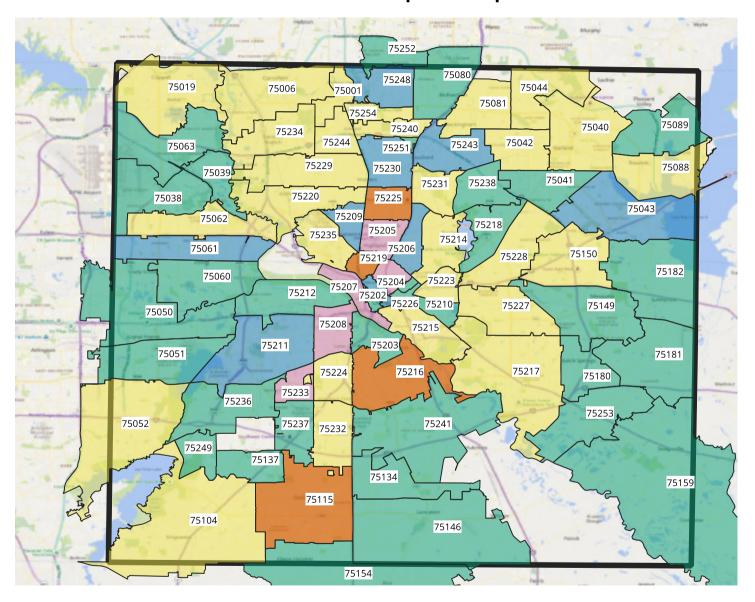
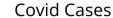
Confirmed Covid-19 cases per zip code as of 4/1/2020













Total Cases: 731

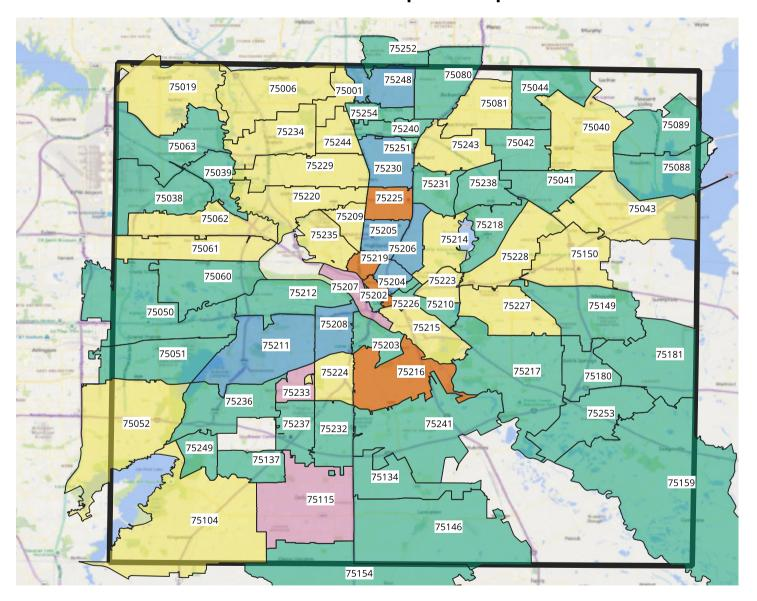
New Reported Cases: 100




- [1] Reporting lag may be present. Please see the <u>Dallas County Health & Human Services</u> website for latest information.
- [2] 11 confirmed cases not included on map: tested by Dallas County Health & Human Services but live outside county boundaries.



Confirmed Covid-19 cases per zip code as of 3/31/2020





24-29

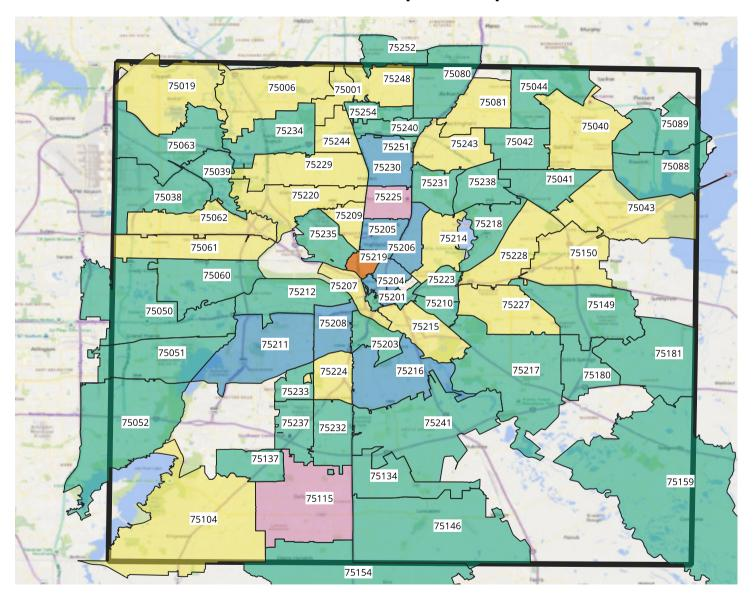
Total Cases: 631 New Reported Cases: 82



- [1] Reporting lag may be present. Please see the <u>Dallas County Health & Human Services</u> website for latest information.
- [2] 11 confirmed cases not included on map: tested by Dallas County Health & Human Services but live outside county boundaries.



Confirmed Covid-19 cases per zip code as of 3/30/2020





7-12

13-17

18-23

24-29

Total Cases: 549

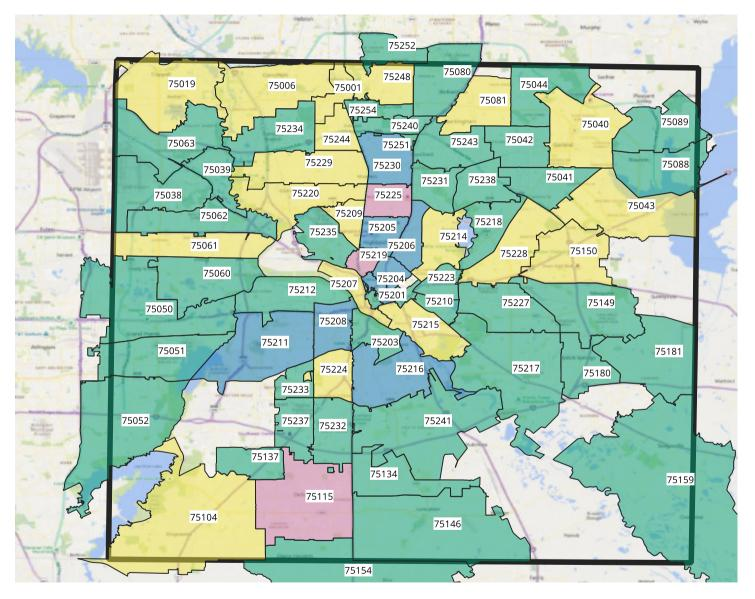
New Reported Cases: 61




- [1] Reporting lag may be present. Please see the <u>Dallas County Health & Human Services</u> website for latest information.
- [2] 11 confirmed cases not included on map: tested by Dallas County Health & Human Services but live outside county boundaries.



Confirmed Covid-19 cases per zip code as of 3/29/2020





24-29

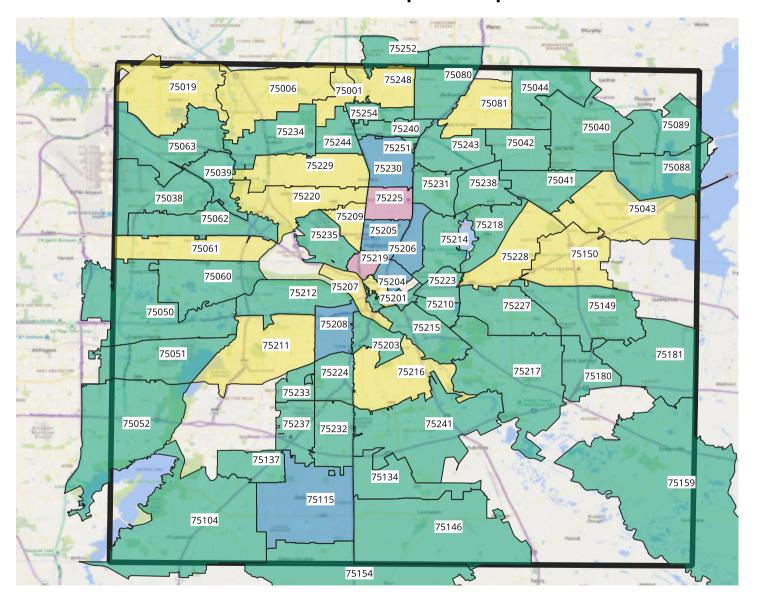
Total Cases: 488 New Reported Cases: 49

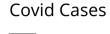


- [1] Reporting lag may be present. Please see the <u>Dallas County Health & Human Services</u> website for latest information.
- [2] 11 confirmed cases not included on map: tested by Dallas County Health & Human Services but live outside county boundaries.



Confirmed Covid-19 cases per zip code as of 3/28/2020





1-6 7-12

13-17

18-23

24-29

Total Cases: 439

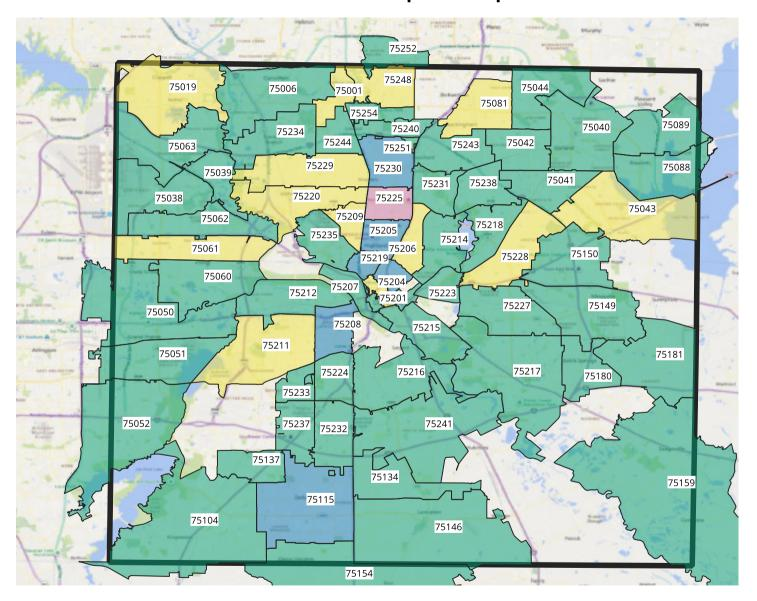
New Reported Cases: 72

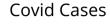


- [1] Reporting lag may be present. Please see the <u>Dallas County Health & Human Services</u> website for latest information.
- [2] 11 confirmed cases not included on map: tested by Dallas County Health & Human Services but live outside county boundaries.



Confirmed Covid-19 cases per zip code as of 3/27/2020





1-6

7-12

13-17

18-23

24-29

Total Cases: 367

New Reported Cases: 64

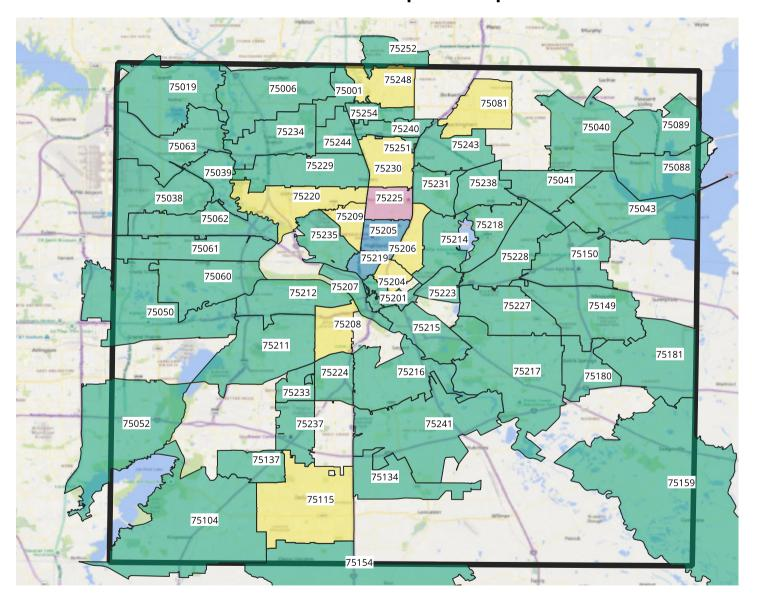


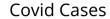
NOTES:

[1] Reporting lag may be present. Please see the <u>Dallas County Health & Human Services</u> website for latest information.



Confirmed Covid-19 cases per zip code as of 3/26/2020





1-6

7-12

13-17

18-23

24-29

Total Cases: 303

New Reported Cases: 56

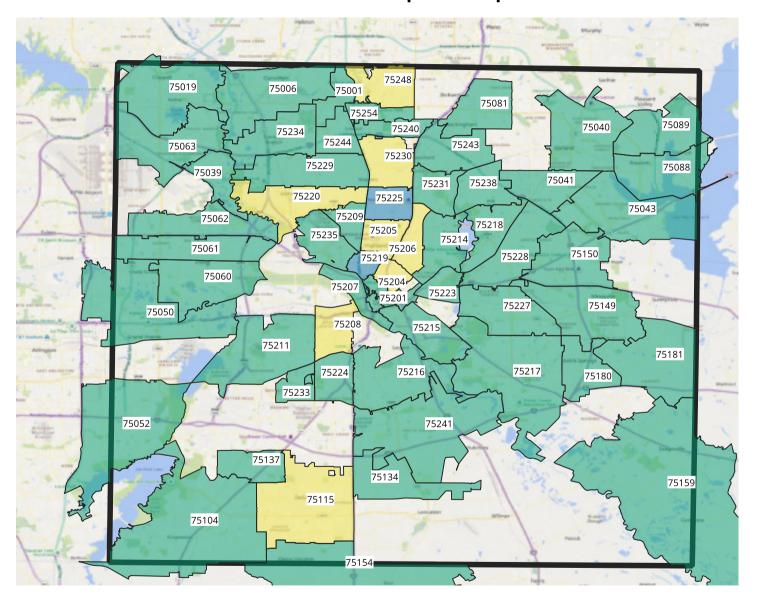


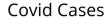
NOTES:

[1] Reporting lag may be present. Please see the <u>Dallas County Health & Human Services</u> website for latest information.



Confirmed Covid-19 cases per zip code as of 3/25/2020





1-6

7-12

13-17

18-23

24-29

Total Cases: 247

New Reported Cases: 78

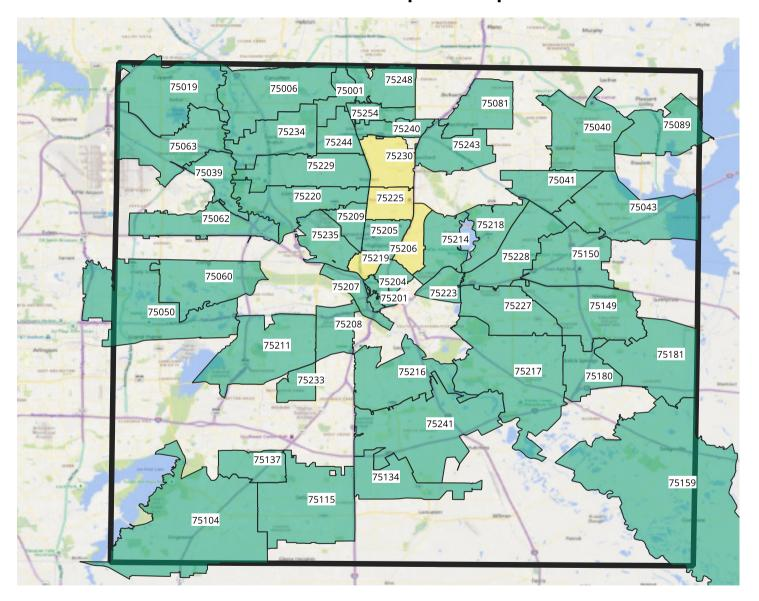


NOTES:

[1] Reporting lag may be present. Please see the <u>Dallas County Health & Human Services</u> website for latest information.



Confirmed Covid-19 cases per zip code as of 3/24/2020



Covid Cases

1-6

7-12

13-17

18-23

24-29

Total Cases: 169

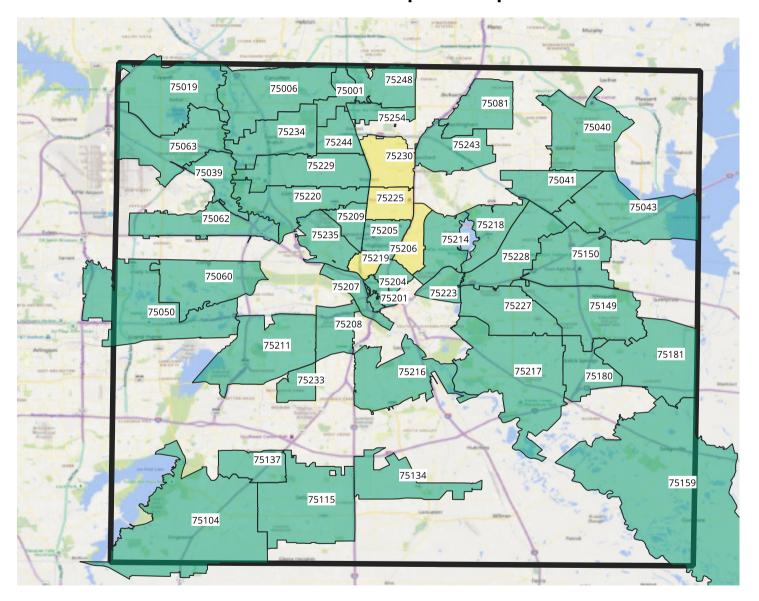
New Reported Cases: 14



- [1] Reporting lag may be present. Please see the <u>Dallas County Health & Human Services</u> website for latest information.
- [2] 11 confirmed cases not included on map: tested by Dallas County Health & Human Services but live outside county boundaries.



Confirmed Covid-19 cases per zip code as of 3/23/2020



Covid Cases

1-6

7-12

13-17

18-23

24-29

Total Cases: 155

New Reported Cases: 81



NOTES:

[1] Reporting lag may be present. Please see the <u>Dallas County Health & Human Services</u> website for latest information.

